

Large Size Ferrite Cores for High Power

Summary

Issue date: November 2010

[•] All specifications are subject to change without notice.

[•] Conformity to RoHS Directive: This means that, in conformity with EU Directive 2002/95/EC, lead, cadmium, mercury, hexavalent chromium, and specific bromine-based flame retardants, PBB and PBDE, have not been used, except for exempted applications.



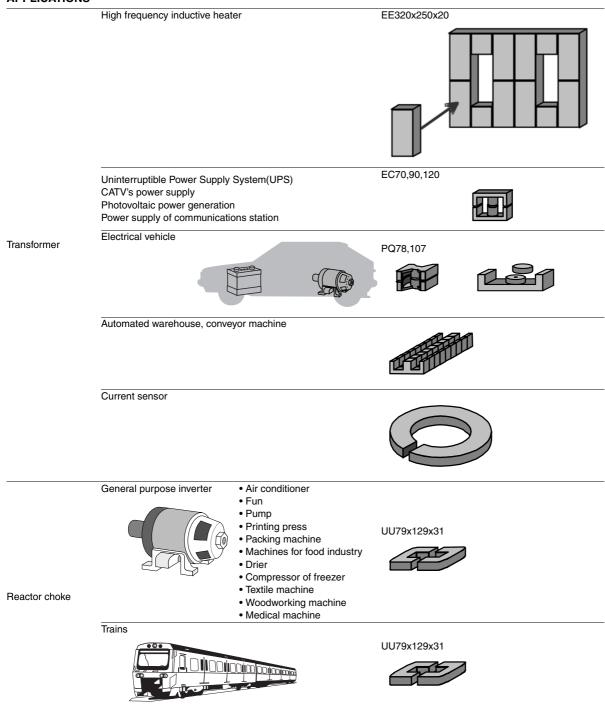
Large Size Ferrite Cores for High Power Summary

Nowadays, more and more high-frequency circuits are being used in industrial equipment as well as consumer equipment. With the use of higher frequencies, silicon steel sheets have become unsuitable for magnetic material used in transformers. Ferrite, its substitute, delivers reduced core loss at high frequencies and is the optimum material for high-power requirements.

To meet these various demands, we at TDK have employed our ferrite development technologies accumulated over the years and advanced production technologies to offer large, high-quality cores for high-frequency, high-power power supplies.

In the following information, introduce ferrite cores that used PE22, PC40 and PE90 materials having superior magnetic characteristics.

APPLICATIONS



[•] All specifications are subject to change without notice.



FEATURES

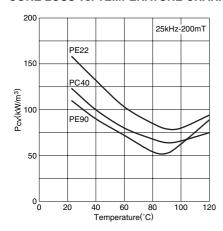
- Large size ferrite cores developed for reactors and transformers used in high power units.
- Please contact us for machinability of non-standard special forms.

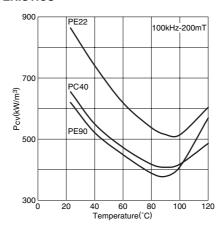
MATERIAL CHARACTERISTICS (Typical)

Material					PE22	PC40	PE90
Initial permeability		μί	[23°C]		1800	2300	2200
Curie temperature		Tc		°C	>200	>200	>250
Saturation magnetic flux density		Bs	[23°C]	mT	510	500	530
H=1194A/m			[100°C]		410	380	430
Remanent flux density		Br	[23°C]	mT	140	125	170
Coercive force		Hc	[23°C]	A/m	16	15	13
Core loss	25kHz, 200mT	Pcv	[90°C]	kW/m ³	79	64	60
			[100°C]		80	70	68
	100kHz, 200mT				520	420	400
Electrical resistivity		ρ		Ω • m	3.0	6.5	6.0
Approximate density		dapp		kg/m ³	4.8×10 ³	4.8×10 ³	4.9×10 ³
Thermal expansion coefficient		α		1/K	12×10 ⁻⁶	12×10 ⁻⁶	12×10 ⁻⁶
Thermal conductivity		κ		W/mK	5	5	5
Specific heat		Ср		J/kg • K	600	600	600
Bending strength		δьз		N/m ²	9×10 ⁷	9×10 ⁷	9×10 ⁷
Young's modulus		E		N/m ²	1.2×10 ¹¹	1.2×10 ¹¹	1.2×10 ¹¹
Magnetostriction		λs			-0.6×10 ⁻⁶	-0.6×10 ⁻⁶	-0.6×10 ⁻⁶

^{• 1(}mT)=10(G),1(A/m)=0.012566(Oe)

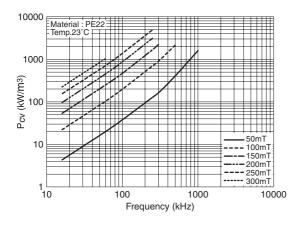
CORE LOSS vs. TEMPERATURE CHARACTERISTICS

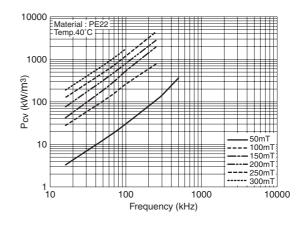


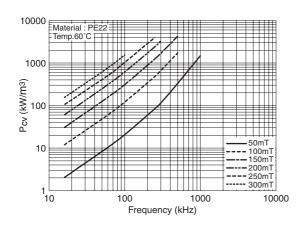


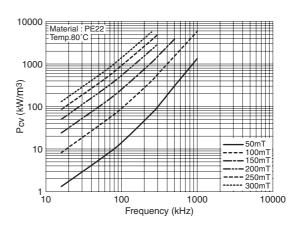
ATOK

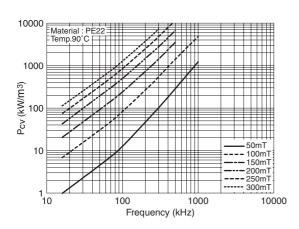
CORE LOSS vs. FREQUENCY CHARACTERISTICS MATERIAL:PE22

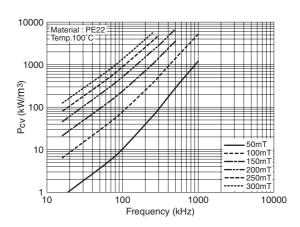


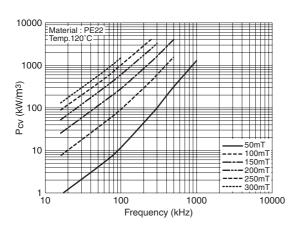






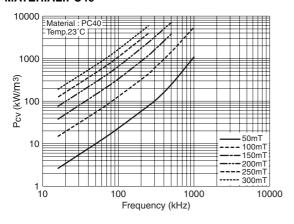


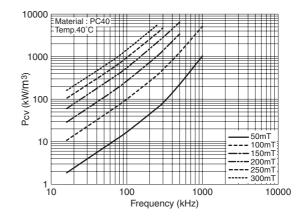


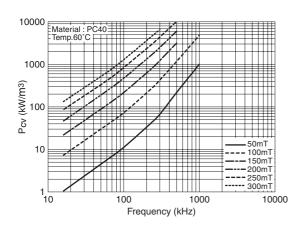


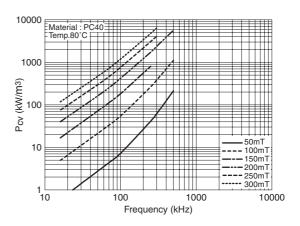
ATOK

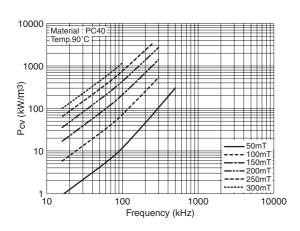
MATERIAL:PC40

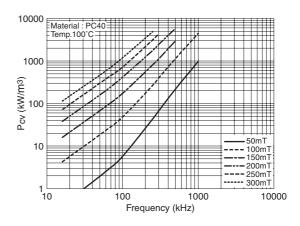


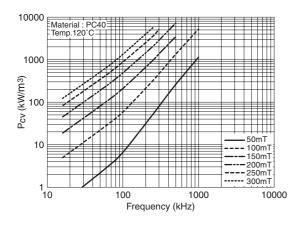






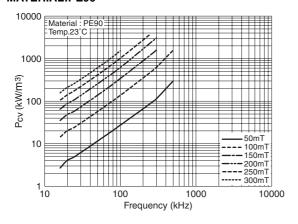


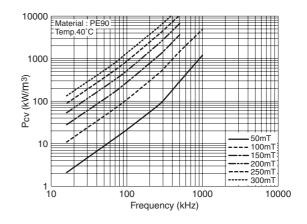


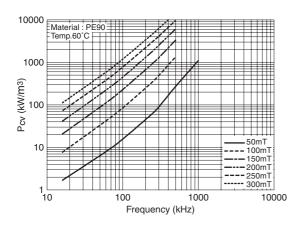


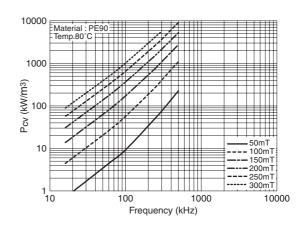
ATOK

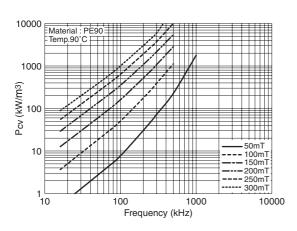
MATERIAL:PE90

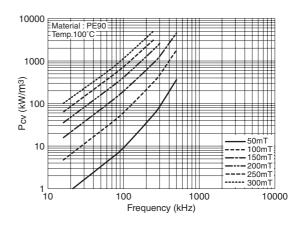


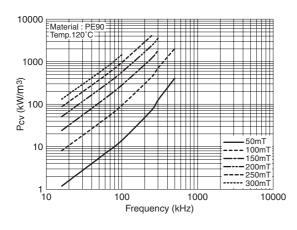








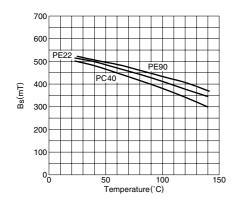


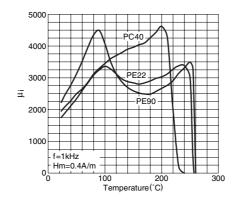




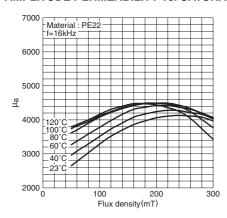
SATURATION MAGNETIC FLUX DENSITY vs. TEMPERATURE CHARACTERISTICS

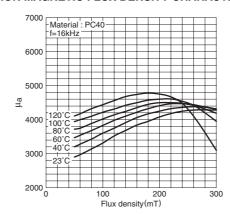
INITIAL MAGNETIC PERMEABILITY vs. TEMPERATURE CHARACTERISTICS

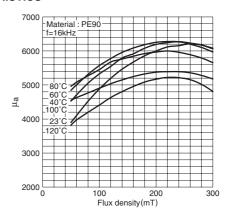




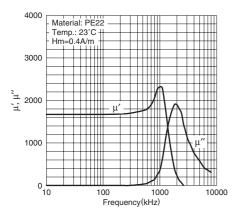
AMPLITUDE PERMEABILITY vs. SATURATION MAGNETIC FLUX DENSITY CHARACTERISTICS

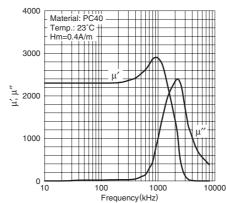


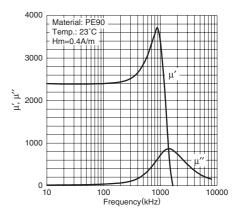




MAGNETIC PERMEABILITY vs. FREQUENCY CHARACTERISTICS







[•] All specifications are subject to change without notice.

会TDK

DIMENSIONAL RESONANCE

Dimensional resonance is a phenomenon which increases loss and decreases magnetic permeability by electromagnetic standing waves when the magnetic field of the core frequency is applied. The phenomenon appears when the maximum dimension of the cross section of the core perpendicular to the magnetic field is the integral multiple of about half of the electromagnetic wavelength λ .

$$\lambda = \frac{C}{f \times \sqrt{\mu_r \times \epsilon_r}}$$

C: Electromagnetic wave speed in a vacuum(3.0×108m/s)

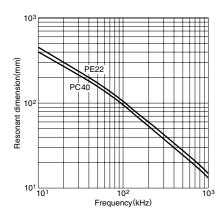
μr: Relative magnetic permeability

εr: Relative permissivity

f: Frequency of the applied magnetic field(electromagnetic wave) As μe decreases by inserting into the gap, using the same core enables high frequency wave usage as indicated by the formula above.

As dimensional resonance quickly decreases magnetic permeability, design the actual frequency to avoid dimensional resonance. In the case of possible dimensional resonance, it can be protected against by dividing the core in the magnetic circuit direction and bonding them.

RESONANCE DIMENSION vs. FREQUENCY CHARACTERISTICS



GENERAL PRECAUTIONS WHEN USING FERRITE CORE

- When selecting the material/form of the ferrite core, while
 considering the margins select from the range in the catalog
 (product manual) display where factors such as inductance
 value, maximum saturation flux density, core loss, temperature
 characteristics, frequency characteristics and Curie temperature
 are concerned.
- Select material that does not corrode or react in order to avoid insulation failure or a layer short, and also be careful to avoid loose winding of the core or causing damage to the wire.
- Be careful that the equipment and tools you use do not strike the core in order to avoid core cracks.
- Please consider using cases, bobbins or tape for insulation purposes.
- When using cases and bobbins, select those with a heat expansion coefficient as close to that of the ferrite as possible.
- When laying out the case, bobbin, coil and the ferrite core, create clearance between each part in order to prevent any core cracks and to assure insulation.
- Please handle with care, since a ferrite core is susceptible to shock.
- The outward appearance is determined according to the standard of our company.
- · Do not place close to strong magnets.
- Be careful not to cause shock by the use of equipment and tools.
- Be careful not to expose to rapid change in temperature, since it is also susceptible to thermal shock.
- Careless handling may hurt your skin, since the corners of the polished surface of the ferrite are very sharp, and in some cases, burrs may have formed on the surface.
- Please be very careful when stacking and handling the containers, since some ferrite cores are heavy, and can cause injury, toppling or back pain.
- Where inner packaging is concerned, please be careful not to damage the core when taking it out from the container since the packing materials used in order to prevent damage during transportation may make it difficult to take out.
- Do not reprocess the ferrite core as it can cause problems, such as injury.